

24" GAS RESTAURANT RANGE SERIES.

Standard Features:

- Stainless Steel exteriors. Front, sides, landing ledge and shelf.
- Double side panels for better insulation.
- Wide heavy duty 5" landing ledge provides extra work space.
- Separate chrome knobs gas control for each burner.
- 12" x 12" heavy duty cast iron top grates and lift off burners rated at 26,000 BTU's / hr.
- Polished ¾" thick steel griddle plate with heavy gauge Stainless Steel sides and back splashes.
- Fully insulated large capacity porcelanized oven provides an even heat of 27,000 BTU's/hr.
- Adjustable oven thermostat range from 150°-500° F.
- One locking chrome plated rack that can be adjusted in two different positions.
- 2" wide Stainless Steel grease trough.
- Large capacity full width grease can.
- 1 year parts and labor.



Stratus Ranges are made of heavy duty materials. All Stainless Steel exterior, including front and side panels, 5" landing ledge, shelf, and oven exterior door. Double side panels for better insulation. Our top grates and open burners are made of cast iron. The oven interior is fully insulated with porcelain coating to ensure even heat and easy cleaning yet rugged enough to withstand the constant heavy usage of a busy kitchen. The oven is thermostatically controlled and its temperature ranges from 150°-500° F.

24" Oven Range Configuration.				
Model	SR-4	SR-G24	SR-2G12	
Open Burner (26,000BTU's)ea.	4	0	2	
"J" Griddle Burners (25,000BTU's) ea.	0	1	0	
"I" Griddle Burners (12,000BTU's) ea.	0	1	1	
Oven Burners (27,000BTU's) ea.	1	1	1	
Total Input BTU's	131,000	64,000	91,000	



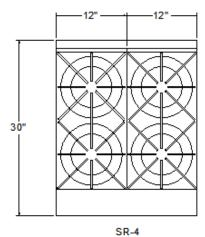


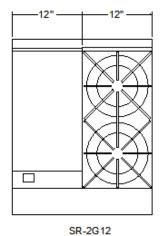



PRODUCT DIMENSIONS



24" GAS RESTAURANT RANGE SERIES

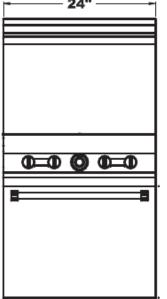


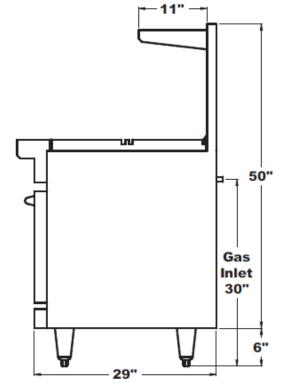




SR-G24

24"





Clearances:

Gas Pressure:

5" W.C	Natural Gas	
10" W.C	LP Gas	

	Combustable	Non combustible
Rear	N/A	6"
Sides	N/A	6"

Gas: 3/4" NPT rear gas connection, specify type of gas and altitude if over 2,000 feet.

Pressure: 5" W.C Natural Gas. 10" W.C Propane Gas.

Note: Install the pressure regulator supplied with the appliance, at the inlet of the gas line.

STRATUS EQUIPMENT INCORPORATED.

Phone 626-969-7041 Fax 626-969-7078 1760 West First st. Azusa CA 91702

> www.stratusequipment.com stratusequipment@yahoo.com